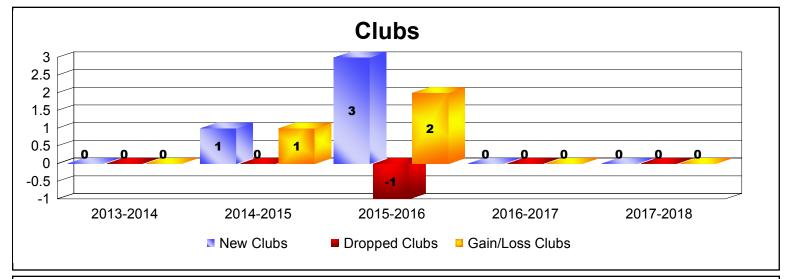
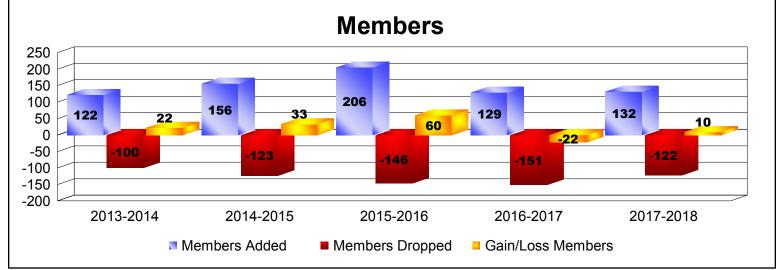
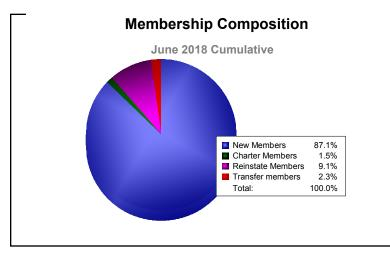
District 102 C

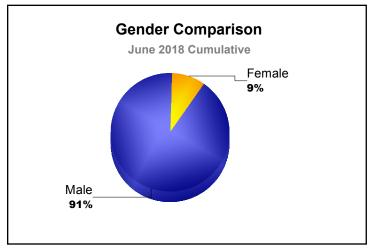
As of June 2018 Cumulative

Year	New Clubs	Dropped Clubs	Gain/ Loss Clubs	New Members	Charter Members	Reinstate Members	Transfer Members	Total Member Added	Total Members Dropped	Gain/ Loss Members
2013-2014	0	0	0	114	0	1	7	122	-100	22
2014-2015	1	0	1	116	29	6	5	156	-123	33
2015-2016	3	-1	2	104	88	5	9	206	-146	60
2016-2017	0	0	0	103	6	10	10	129	-151	-22
2017-2018	0	0	0	115	2	12	3	132	-122	10
Average	1	0	1	110	25	7	7	149	-128	21









MBR0065 Page 1 of 1 8/27/2018 9:22:04AM